Federal Highway Administration **Every Day Counts** Innovation Initiative





Chris Wagner, P.E. FHWA – Resource Center – Atlanta, GA 2010 Iowa Safety Edge Installation





What are the Innovations?

Warm Mix Asphalt (WMA)

Prefab. Bridge Elements & Systems

Geosynthetic Reinforced Soil

Safety Edge

Adaptive Traffic Control Technology













WMA encompasses a wide range of enabling technologies that enhance asphalt production and/or lay-down properties...







Warm Mix Asphalt (WMA)

General Technology Categories:

- Materials Processing
- Organic Additives
- Chemical Additives
- Foaming Processes
- Hybrid Systems (combination of technologies)









What is WMA?

P	Relative roduction mperature (°F)	Zone	Driver Techno Yes	
	HMA	Total Project	Extend Paving Season	
	- 40°	Production	Improve Aggregate Co A lot	May- be
			Reduce Fuel Usage (F)	
	- 60°		Reduce Emissions (E)	
			Enhance Worker (W A rt	
	- 80º	Transport	Extend Effective Ha little ce	No
		Lay-Down	Improve Compaction (I.C.=	
	- 100º		Reduce Emissions (E) Un-	n/a
			Enhance Worker (W) Comfor likely	







The BAD mix with GOOD density outperformed the GOOD mix with POOR density



Nevada Automotive Test Center





Economics of WMA

- WMA Technology (Operating) Cost:
 - Foaming Systems... water is basically free. If a liquid antistrip is needed, this adds ~ \$1 to \$2 / ton
 - <u>Additive Systems</u>... \$1.75 to 2.50 / ton of mix

 This does NOT include fuel savings Net cost ~ Zero to \$1.50 / ton





WMA Trials & Demonstration Projects

Jan 2007 - All Sources (not limited to DOT projects)

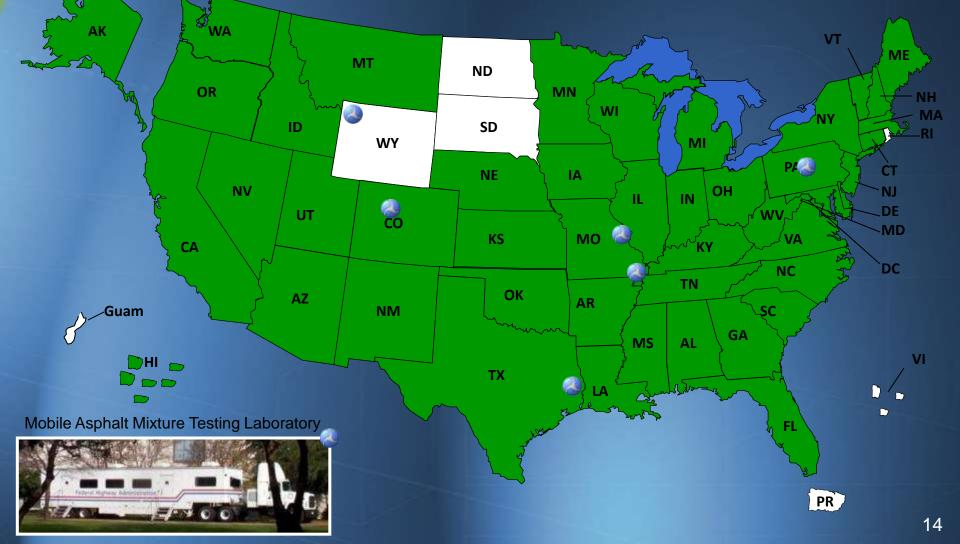


nor



WMA Trials & Demonstration Projects

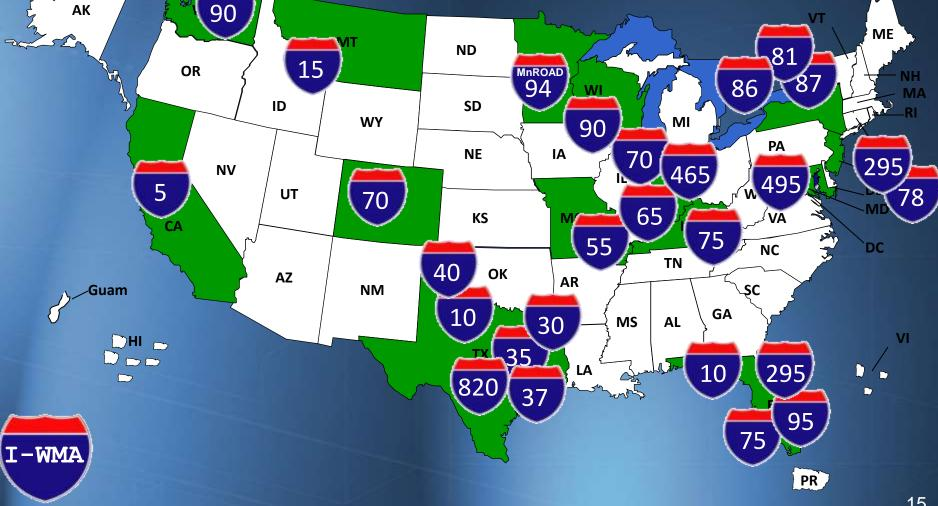
Jan 2010 - All Sources (not limited to DOT projects)



north



Interstate Highway WMA Usage as of March 2010 - WMA Interstate Projects Only



norte

Ima





Challenge: Reduced Production Temperatures

• Concerns:

Incomplete drying of aggregate
Reduced production aging of binder

Performance issuesMoisture susceptibilityEarly rutting





National Research Initiatives

 NCHRP 9-43 "Mix Design Practices for Warm Mix Asphalt" \$500,000

- NCHRP 9-47A "Engineering Properties, Emissions, and Field Performance" \$900,000
- NCHRP 9-49 "Long Term Field Performance of Warm Mix Asphalt Technologies"

– Phase I, Moisture Susceptibility - \$450,000

Phase II, Long-Term Performance - \$900,000







WMA Publications

Guide Specifications for Highway Construction

Quality Improve

2008

Quality Improvement Publication 128 She Edition



Warm-Aspha Best P



American Associ and Transportat



Warm-Mix Asplialte



Warm-Mix Asphalt: **European Practice**





WMA Latest News



www.warmmixasphalt.com/

- Technical Working Group Meeting(s)
- 2nd International Conference on WMA October 2011 - St. Louis, MO

Federal Highway Administration **Every Day Counts** Innovation Initiative



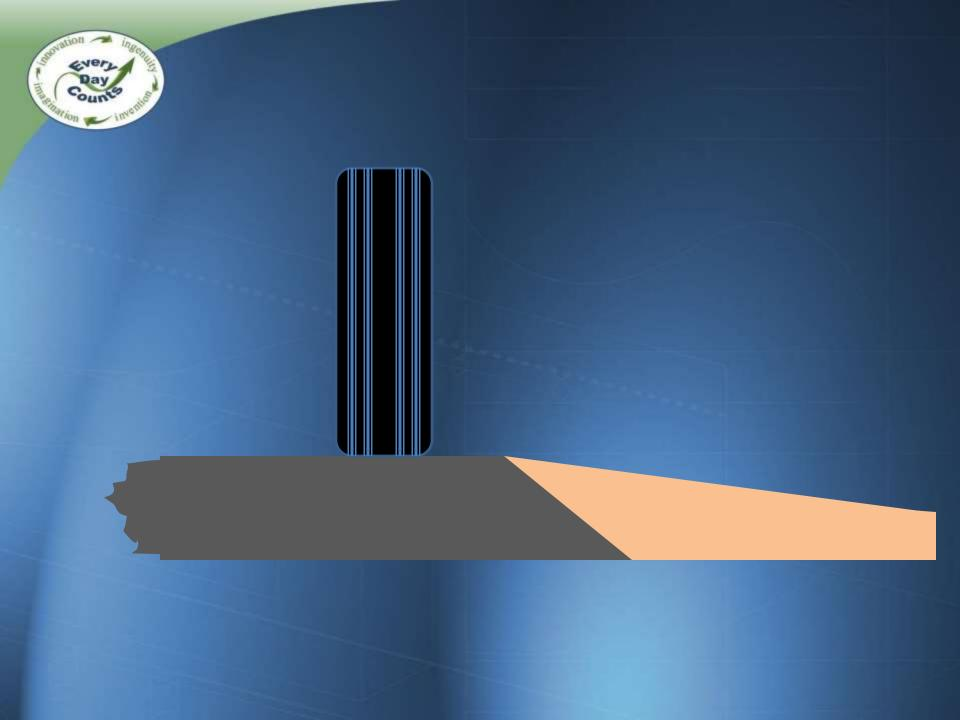
SafetyEDGE

Your Angle for Reducing Roadway Departure Crashes

Chris Wagner, P.E. FHWA – Resource Center – Atlanta, GA



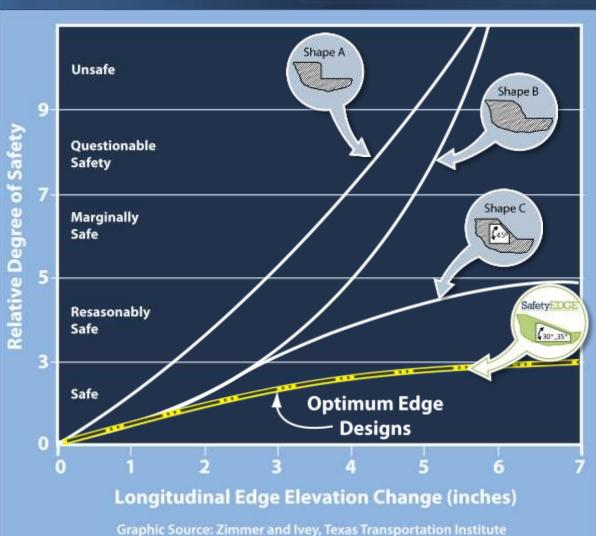
2010 Iowa Safety Edge Installation





THE PROBLEM







1 Fatality Every 27 minutes

54 people will die in a roadway departure crash in the United States today.





2006 AAA Drop-Off Study (On rural paved roads with unpaved shoulders)

- Drop-off crashes were 17.7% of ROR crashes in Iowa
- Drop-off crashes were 24.5% of ROR crashes in Missouri
- Drop-off crashes in Iowa were four times as likely to be fatal as all rural crashes and twice as likely to be fatal as other rural ROR crashes
- Drop-off crashes in Missouri were twice as likely to be fatal as all rural crashes on similar roads




Horizontal Curves





Eroded Areas





Asphalt Overlay

2" Asphalt Overlay

+ Existing 5" Drop-off

= Extreme Unsafe Condition



Line Depicts extension of Pavement Surface

Line depicts a plane parallel to Pavement Surface from the toe of the wedge surface

30[°] - 35[°]

2004 Georgia Safety Edge Installation



Construction

Similar to Conventional Paving

- Clip Shoulders
- Construct OverlayPull Shoulders Flush





Finished Surface





The Hardware



Trans Tech Shoulder Wedge Maker™ www.transtechsys.com

www.troxlerlabs.com

Advant-Edge™

www.advantedgepaving.com





Carlson Paving Products Safety Edge Beveled End Gate





2010 Wisconsin Safety Edge Installation

- Superior Performance thru Heat and Compaction.
- From 90 degrees to 25 degrees in seconds. In order to match approaches and Bevel faster and safer.
- Sealed, Screeded, Compacted, edge for longer life.



Edge Compaction

Condition After One Year of Service



Without Safety Edge



With Safety Edge





Paving without shoe



Paving with shoe





Benefits of a Safety Edge

- Temporary safety benefit during construction
- Increase production shoulder work after overlay complete
- Providing "Due Care"
- Aid vehicle re-entry
- Increased Pavement Edge Durability
- Reduced Crashes Over Life of the Pavement



DesMoines Register December 10, 2010

Dangerous stretch of road costs state \$1.14 million

- It was chilling when Anne Michael learned that in the three months before her husband was killed in a 2007 car accident, three other drivers had encountered the same road hazard on the same stretch of U.S. Highway 30 in Tama County.
- In each crash, all within 400 feet of each other, law enforcement officials noted a steep drop-off (4 ½") between the road and the gravel shoulder.
- The two vehicles collided head-on, killing all three adults and injuring the boy.
- The state argued that Dochterman responded inappropriately to the edge drop-off.
- Within hours of the fatalities, Mason said, a state work crew lined the shoulder there with gravel until it was flush with the highway.



Let's tell a different story !!




Questions?

Cathy Satterfield, P.E. FHWA Office of Safety Design cathy.satterfield@dot.gov

Chris Wagner, P.E. FHWA Resource Center christopher.wagner@dot.gov

Frank Julian, P.E. FHWA Resource Center Frank.julian@dot.gov

http://safety.fhwa.dot.gov



2010 Missouri Safety Edge Installation